
PAC-1000G

6-slot Full-size Compact Chassis







Opening for LPT/COM

6 expansion

Specifications


_	
◆ Construction	Metal with plastic front panel
♦ SBC Form Factor	Full-size, slot CPU card
	1 x front- accessible 3.5"
♦ Drive Bays	1 x 5.25"
	1 x 3.5" HDD
♦ Cooling Fans	1 x 8cm
♦ I/O openings	1 x LPT, 1 x COM
♦ Expansion Slots	6 slots
♦ Indicators	Power, HDD
♦ Buttons	power switch, reset
◆ Operating Temperature	0~50°C
◆ Operation Humidity	10% ~ 90%
♦ Color	B: Black
♦ Weight (Net/ Gross)	5.6kg / 8.8kg
♦ Dimension (DxWxH)	421mm x 232mm x 176mm

Ordering Information

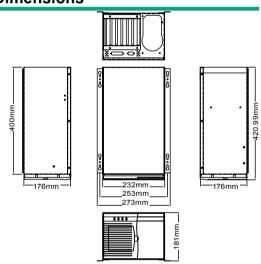
Part No.	Description	
PAC-1000GB/ ACE-832AP	6-slot full-size chassis, black, with ACE-832AP-RS, RoHS	

Features

- ♦ RoHS compliant design
- ♦ 1 x 8 cm cooling fan with easy replaceable fan filter
- ♦ Plastic front panel with cover door



Dimensions



Backplane Options

Model No.	I No. SBC Type PCI ISA	ISA	PCle			PSU	
Woder No.	SBC Type	FCI	ISA	x1	х4	x16	Connector
BP-6S-RS-R30	ISA	0	6	0	0	0	AT
IP-6S-RS-R30	PCISA	3	2	0	0	0	AT
IP-6SA-RS-R30	PCISA	3	2	0	0	0	ATX
PCI-6S-RS-R30	PICMG 1.0	4	2	0	0	0	AT/ATX
PCIAGP-5S-RS-R30	PIAGP	3	0	0	0	0	AT/ATX
PE-6S2	PICMG 1.3	3	0	1	0	1	ATX
PE-6S3	PICMG 1.3	1	0	3	0	1	ATX

Power Supply Options

Туре	Model No.	Watt
AT	ACE-925AP-U-RS	250W
	ACE-940AP-RS	390W
ATX	ACE-832AP-RS	300W
AIX	ACE-841AP-S-RS	400W

PAC-1000G can support single PS/2 PSU. For more models of IEI PSU, please visit www.ieiworld.com